# Using Your Outside Voice

Taking Action on Public Social Media Platforms





# Sign in using the Demand Action App!



# Trainer Gaby Diaz





#### Agenda:

What are the public platforms?

What are the ingredients of a great message?

How do we keep ourselves safe?

What can we do now?









### **Platforms**

Public and kinda-public







#### What makes them unique?

Breaking news DMs 280



Instagram 15 mins 500



Starter packs Moderation 300





#### What makes them unique?

Public or Private Reels Stories Edit in app



Video Algorithm Edit in app



Video Searchable Edit in app





#### What makes them unique?

Private Community Multi-media



Professional Networks Stories





#### Power of the Platforms

- Educate our communities@besmartforkids
- Connect with our lawmakers handles differ
- Share our voices with the Press tell your story





#### Ingredients





#### Tag us:

- @momsdemand
- @studentsdemand
- @everytown
- @besmartforkids

## Use the right handle for politicians/press #Hashtag your heart out

#MomsAreEverywhere

#### **Include a Call to Action**

(when appropriate, y'all)

#### Calls to Action





#### **Evergreen Call to Action codes:**

**READY**: Reply w/ your ZIP CODE to connect with Moms Demand Action locally

APP: link to download

**EVENTS**: in your state

**DONATE:** Everytown donation

**REGISTER:** gunsensevoter.org

#### Calls to Action





**SURVIVOR**: Everytown Survivor Network

**STUDENTS**: Students Demand Action

**VETS:** veterans

**SMART**: learn more about Be SMART



#### Calls to Action





#### **Evergreen Call to Action codes:**

**SOCIAL:** join #MomsAreEverywhere social media team

**INDUSTRY**: updates on industry accountability

**RUN**: Demand a Seat

### Let's try it!

Pick your favorite public app:







Use the @momsdemand tag

Use the #MomsAreEverywhere hashtag

Post a picture/message sharing your why!





#### To block from a post

Step 1

Click the ••• icon located at the top of a post from the account you wish to block.

Step 2

Click **Block**, and then select **Block** to confirm.





To block from a profile

Step 1

Go to the profile page of the account you wish to block.

Step 2

Click the more ••• icon on their profile page.

Step 3

Select Block from the menu.

Step 4

Click Block to confirm.



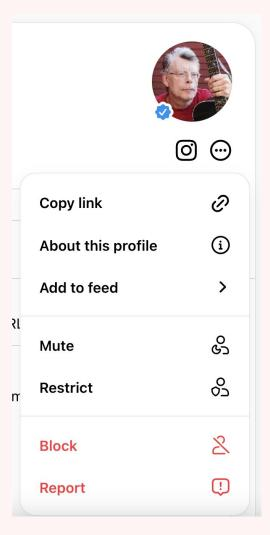




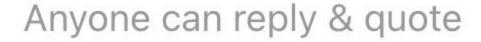
- 1. From X.com or the X for iOS or Android app, tap on the compose post button.
- 2. Click or tap **Everyone can reply** next to the **globe** icon to choose who can reply to your post.
  - Everyone -- this is the current default option. For public accounts, it means that everyone will continue to be able to reply. If your posts are protected, it means only people who follow you will continue to be able to reply.
  - Accounts you follow -- only accounts who you follow, as well as anyone you mention in the post, will be able to reply.
  - Only accounts you mention -- only accounts who you mention in the post will be able to reply.
  - Only verified accounts -- only accounts which are verified, as well as anyone you mention in the post, will be able to reply.
- 3. When you're ready, click or tap **post** to send.











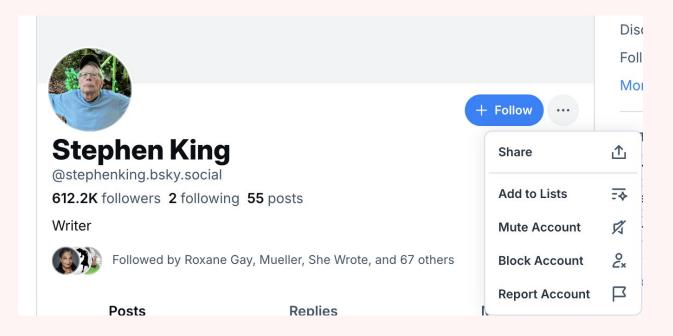
Anyone

Profiles you follow


Mentioned only

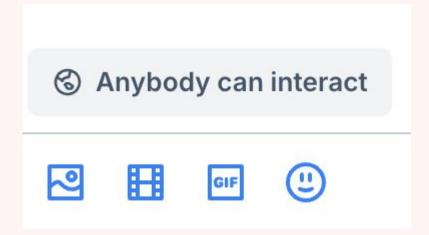








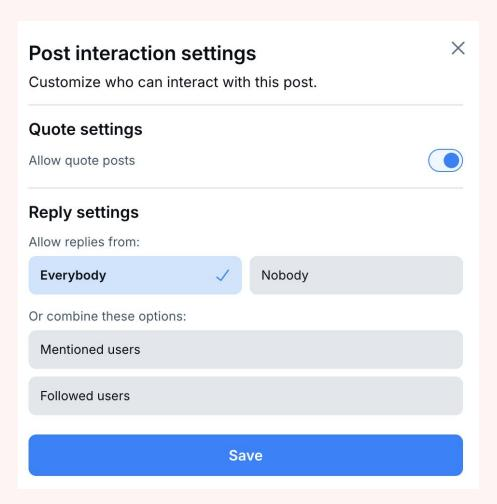




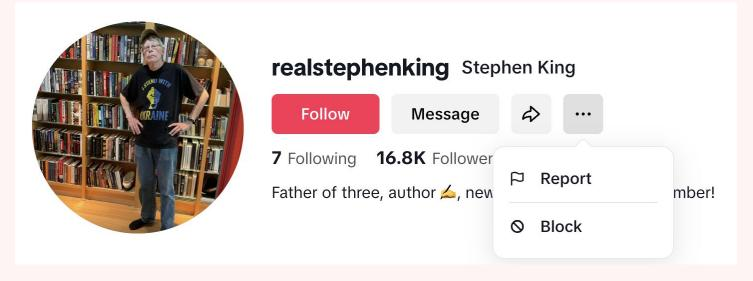








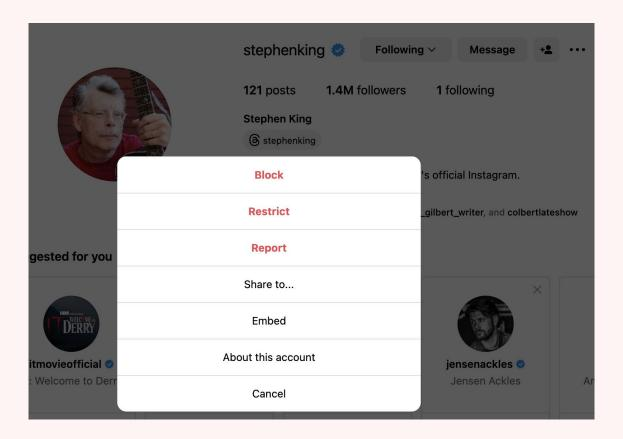






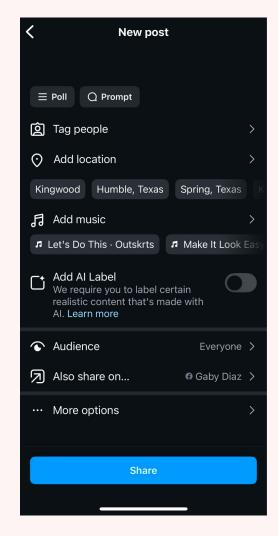


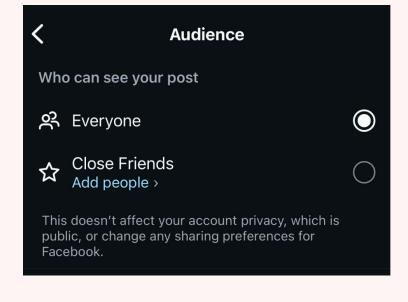












#### What's next?

Tree in the woods

History

#### **The Toolkit**

Join the #MomsAreEverywhere social media troublemakers!

**SOCIAL to 644-33** 





#### What's next?



### #MomsAreEverywhere Social Media Survey

The social media landscape is always changing! As we enter this new year, we want to know where you like to engage on social platforms and how we can plan trainings to meet your needs!

Please take a moment to answer the 5 questions below.



#### **Thank You!**

grassrootssocial@everytown.org



